

# **Undergrad Bike Dock® 3-Bike**

Cut Sheet & Quick Specifications

#### **MATERIALS & FEATURES**

- · 1 Bicycle Secured Per Pocket Long or short term parking
- 3/4" Solid Steel Rod Locking Loop
- Black extruded guards protect from metal on metal contact
- Wheel pockets control footprint
- · Meets and exceeds APBP bike parking guidelines

# **FINISH OPTIONS**

- DuraPlas® Black (Standard)
- Hot Dipped Galvanize (Custom)

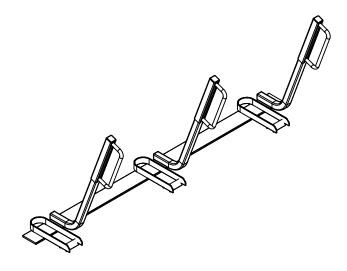
# **MOUNTING OPTIONS**

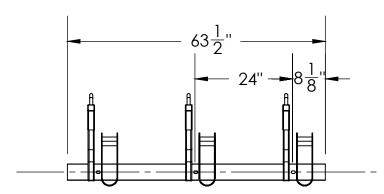
- Surface mount Concrete (Anchors Sold Separately)
- Surface mount Pavers (Anchors Sold Separately)

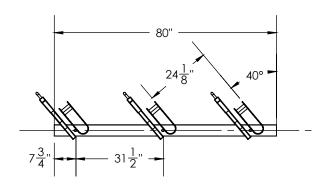
#### **SPACE USE RECOMMENDATIONS**

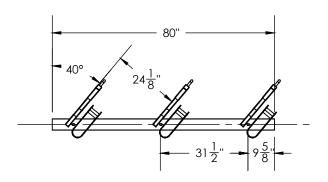
- Racks perpendicular to wall Minimum 10" to edge of rail -Minimum 8" to edge for racks installed diagonally
- Racks parallel to side wall Minimum 16" from wall to center of first wheel pocket
- Distance between rails 31.5" between wheel pockets for uniformity

- Racks can be positioned perpendicular to the rail, rightentry, or left-entry (Shown left, top right, bottom right)
- Racks are single-sided (3 bike, 4 bike, 5 bike) or double-sided (6 bike, 8 bike, 10 bike) 3-bike above and below











# **Undergrad Bike Dock® 4-Bike**

Cut Sheet & Quick Specifications

# **MATERIALS & FEATURES**

- · 1 Bicycle Secured Per Pocket Long or short term parking
- 3/4" Solid Steel Rod Locking Loop
- Black extruded guards protect from metal on metal contact
- Wheel pockets control footprint
- · Meets and exceeds APBP bike parking guidelines

## **FINISH OPTIONS**

- DuraPlas® Black (Standard)
- Hot Dipped Galvanize (Custom)

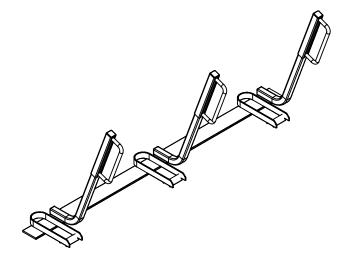
# **MOUNTING OPTIONS**

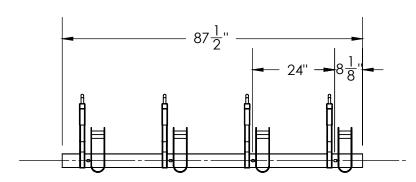
- Surface mount Concrete (Anchors Sold Separately)
- Surface mount Pavers (Anchors Sold Separately)

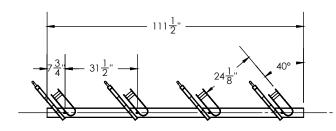
#### **SPACE USE RECOMMENDATIONS**

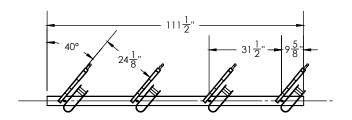
- Racks perpendicular to wall Minimum 10" to edge of rail -Minimum 8" to edge for racks installed diagonally
- Racks parallel to side wall Minimum 16" from wall to center of first wheel pocket
- Distance between rails 31.5" between wheel pockets for uniformity

- Racks can be positioned perpendicular to the rail, rightentry, or left-entry (Shown left, top right, bottom right)
- Racks are single-sided (3 bike, 4 bike, 5 bike) or doublesided (6 bike, 8 bike, 10 bike) - **4 bike shown below**





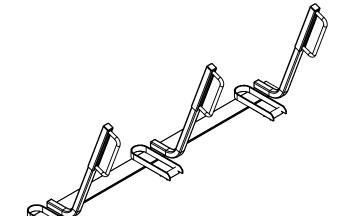




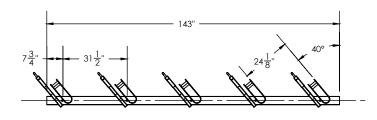


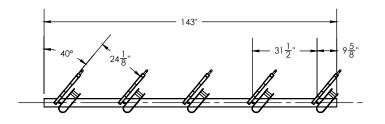
# **Undergrad Bike Dock® 5-Bike**

Cut Sheet & Quick Specifications



# $111\frac{1}{2}$





#### **MATERIALS & FEATURES**

- · 1 Bicycle Secured Per Pocket Long or short term parking
- 3/4" Solid Steel Rod Locking Loop
- Black extruded guards protect from metal on metal contact
- Wheel pockets control footprint
- Meets and exceeds APBP bike parking guidelines

## **FINISH OPTIONS**

- DuraPlas® Black (Standard)
- Hot Dipped Galvanize (Custom)

# **MOUNTING OPTIONS**

- Surface mount Concrete (Anchors Sold Separately)
- Surface mount Pavers (Anchors Sold Separately)

#### **SPACE USE RECOMMENDATIONS**

- Racks perpendicular to wall Minimum 10" to edge of rail Minimum 8" to edge for racks installed diagonally
- Racks parallel to side wall Minimum 16" from wall to center of first wheel pocket
- Distance between rails 31.5" between wheel pockets for uniformity

- Racks can be positioned perpendicular to the rail, rightentry, or left-entry (Shown left, top right, bottom right)
- Racks are single-sided (3 bike, 4 bike, 5 bike) or doublesided (6 bike, 8 bike, 10 bike) - **5 bike shown below**



# **Undergrad Bike Dock® 6-Bike**

Cut Sheet & Quick Specifications

#### **MATERIALS & FEATURES**

- · 1 Bicycle Secured Per Pocket Long or short term parking
- 3/4" Solid Steel Rod Locking Loop
- Black extruded guards protect from metal on metal contact
- Wheel pockets control footprint
- · Meets and exceeds APBP bike parking guidelines

#### **FINISH OPTIONS**

- DuraPlas® Black (Standard)
- Hot Dipped Galvanize (Custom)

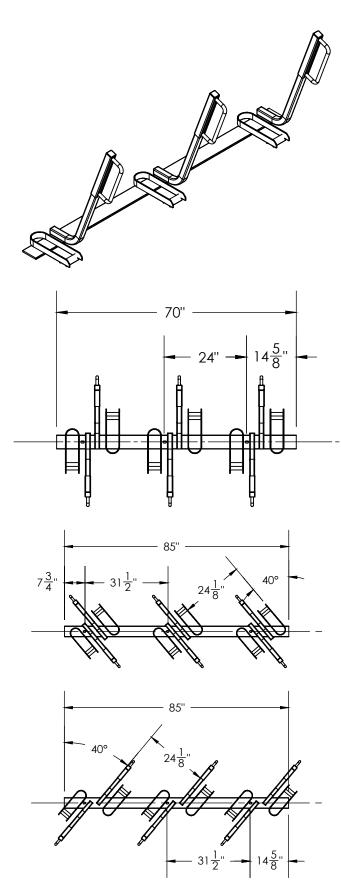
# **MOUNTING OPTIONS**

- Surface mount Concrete (Anchors Sold Separately)
- Surface mount Pavers (Anchors Sold Separately)

#### **SPACE USE RECOMMENDATIONS**

- Racks perpendicular to wall Minimum 10" to edge of rail -Minimum 8" to edge for racks installed diagonally
- Racks parallel to side wall Minimum 16" from wall to center of first wheel pocket
- Distance between rails 31.5" between wheel pockets for uniformity

- Racks can be positioned perpendicular to the rail, rightentry, or left-entry (Shown left, top right, bottom right)
- Racks are single-sided (3 bike, 4 bike, 5 bike) or double-sided (6 bike, 8 bike, 10 bike) **6 bike shown below**



# **Undergrad Bike Dock® 8-Bike**

Cut Sheet & Quick Specifications

#### **MATERIALS & FEATURES**

- · 1 Bicycle Secured Per Pocket Long or short term parking
- 3/4" Solid Steel Rod Locking Loop
- Black extruded guards protect from metal on metal contact
- · Wheel pockets control footprint
- · Meets and exceeds APBP bike parking guidelines

## **FINISH OPTIONS**

- DuraPlas® Black (Standard)
- Hot Dipped Galvanize (Custom)

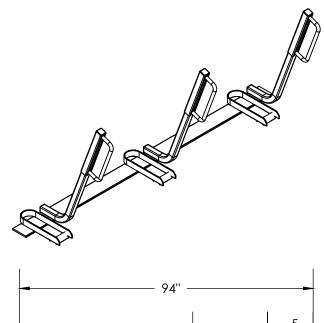
# **MOUNTING OPTIONS**

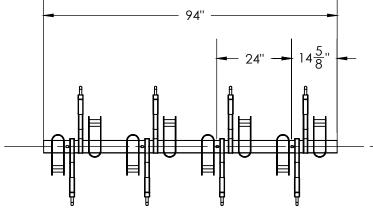
- Surface mount Concrete (Anchors Sold Separately)
- Surface mount Pavers (Anchors Sold Separately)

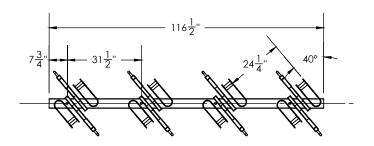
#### **SPACE USE RECOMMENDATIONS**

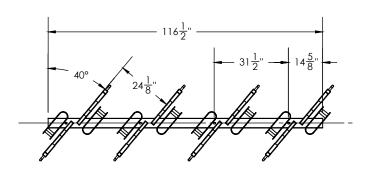
- Racks perpendicular to wall Minimum 10" to edge of rail -Minimum 8" to edge for racks installed diagonally
- Racks parallel to side wall Minimum 16" from wall to center of first wheel pocket
- Distance between rails 31.5" between wheel pockets for uniformity

- Racks can be positioned perpendicular to the rail, rightentry, or left-entry (Shown left, top right, bottom right)
- Racks are single-sided (3 bike, 4 bike, 5 bike) or doublesided (6 bike, 8 bike, 10 bike) - **8 bike shown below**











# **Undergrad Bike Dock® 10-Bike**

Cut Sheet & Quick Specifications

#### **MATERIALS & FEATURES**

- · 1 Bicycle Secured Per Pocket Long or short term parking
- · 3/4" Solid Steel Rod Locking Loop
- Black extruded guards protect from metal on metal contact
- · Wheel pockets control footprint
- · Meets and exceeds APBP bike parking guidelines

#### **FINISH OPTIONS**

- DuraPlas® Black (Standard)
- Hot Dipped Galvanize (Custom)

# **MOUNTING OPTIONS**

- Surface mount Concrete (Anchors Sold Separately)
- Surface mount Pavers (Anchors Sold Separately)

#### **SPACE USE RECOMMENDATIONS**

- Racks perpendicular to wall Minimum 10" to edge of rail -Minimum 8" to edge for racks installed diagonally
- Racks parallel to side wall Minimum 16" from wall to center of first wheel pocket
- Distance between rails 31.5" between wheel pockets for uniformity

- Racks can be positioned perpendicular to the rail, rightentry, or left-entry (Shown left, top right, bottom right)
- Racks are single-sided (3 bike, 4 bike, 5 bike) or double-sided (6 bike, 8 bike, 10 bike) **10 bike shown below**

